

# FXL 240-350 6X2





\* Satellite Navigation functions and maps provided at no extra cost, with up to four quarterly updates provided by user free download for the first three years of ownership, after which updates can be purchased at additional cost.

## AUSTRALIA'S TOP SELLING TRUCK BRAND SINCE 1989.

## AT A GLANCE

**GVM** 24,000 kg **GCM** 38,000 kg

Power 257 kW @ 2,000 rpm 1,422 Nm @ 1,400 rpm **Torque** 

## **ADVANCED TECHNOLOGY**

Emissions: Euro V / ADR 80/03 Cross lock

Driver airbag with seatbelt pretensioner

ADR 42 compliant sleeper with mattress Coil spring cab suspension

ECE-R29 compliant cab

ECE-R93 compliant Front Underun

Protection Device (FUPD)

Anti-lock Braking System (ABS)

Electro-hydraulic cab tilt

Front stabiliser bar

Cruise control

Isri 6860 seat with integrated seatbelt







## FXL 240-350 6X2

## DRIVELINE AND CHASSIS SPECIFICATIONS

#### **ENGINE: ISUZU 6UZ1-TCN**

**Type:** 6 cylinder 24 valve SOHC

**Displacement:** 9,839 cc **Compression Ratio:** 17.5:1

Bore x Stroke: 120 mm x 145 mm

Max power (DIN-NET): 257 kW (345 HP) @ 2,000 RPM

(JIS Gross): 265 kW (355 HP) @ 2,000 RPM (DIN-NET): 1.422 Nm (1.049 lb.ft) @ 1.400 RPM

Max torque (DIN-NET): 1,422 Nm (1,049 lb.ft) @ 1,400 RPM (JIS Gross): 1,472 Nm (1,086 lb.ft) @ 1,400 RPM

 $\textbf{Induction system:} \ \textbf{Electronically controlled variable nozzle turbocharger}$ 

with air-to-air intercooler.

**Fuel injection:** Direct injection high pressure common rail system. **Emission control system:** Cooled EGR with exhaust Diesel Oxidation Catalyst (DOC). ADR 80/03 (Euro V) compliant.

#### 01.117011

- Air assisted hydraulic control. Single plate 432 mm diameter.
- Total lining area: 1,923 cm²

#### **TRANSMISSION**

#### ZF 9 S 1310 TO

- 9 speed with synchromesh on gears 1-8. Repeat 'H' shift pattern.
- PTO provision at rear of transmission case.
- Gear ratios (:1) Crawler: 9.48

RV 7th 8th 1st 2nd 3rd 4th 5th 6th 0.75 6.58 4.68 2.62 1 35 1 00 8 97 3 48 1 89

## **AXLES**

Front: MERITOR

• FG941 reverse Elliot I-beam. 6,600 kg capacity.

Rear: MERITOR

- RS-23-161G + TR4670 drive and lazy axle combination. 20,000 kg capacity.
- Driver controlled cross lock on drive axle.
- Drive ratio: 4.888:1

## **SUSPENSION**

#### Front:

- Single stage alloy steel taper leaf springs.
- Double acting hydraulic shock absorbers. Stabiliser bar.

#### Rear

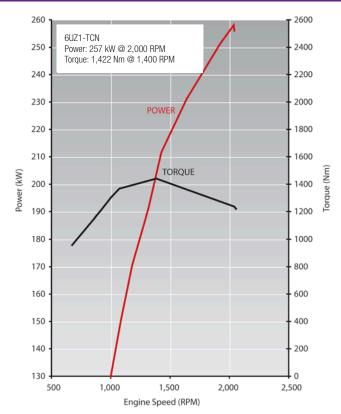
- Hendrickson HAS461 airbag. 20,865 kg capacity at ground.
- · Outboard mounted double acting shock absorbers.

#### **BRAKES**

- Meritor 'Q-Plus' dual circuit full air 'S-cam' front and rear drum brakes with auto slack adjusters.
- · ABS.
- Front drum size: 419 x 127 mm
- Rear drum size: 419 x 178 mm
- Spring park brake acting on all rear wheels.
- · Air controlled exhaust brake.
- · Air dryer.

## **STEERING**

- · Power assisted recirculating ball steering.
- Overall gear ratio: 18.5:1
- Turns lock to lock: 3.7
- Maximum angle: 40° (inside wheel) / 32° (outside wheel)



#### **WHEELS AND TYRES**

- 22.5 x 8.25 ten stud ISO standard steel wheels.
- Steer axle: 295/80R22.5 152/148M Michelin X Multi Z Tubeless.
- Lazy axle: 11R22.5 148/145L Michelin X Multi Z Tubeless.
- Drive axle: 11R22.5 148/145L Michelin X Multi D Tubeless.
- Maximum tyre rating:

Steer axle: 7,100 kg

Drive and lazy axle set: 23,200 kg

· Spare wheel rim supplied with winch type carrier.

## **CHASSIS FRAME**

- Cold rivetted ladder frame. HT540A high tensile weldable steel sidemembers.
- Frame dimensions:

Side rail (mm): 285 x 85 x 7.0 Rear frame width (mm): 850

## **FUEL TANK**

- Frame mounted 400L aluminium fuel tank.
- Lockable fuel cap.

#### **ELECTRICAL SYSTEM**

- 24 volt electrical system
- 90 amp alternator
- 24 volt, 5.0kW starter motor
- 2 x 115E41L (651 CCA) batteries connected in series

## CABIN SPECIFICATIONS AND APPOINTMENTS

#### **CAB EXTERIOR**

- All steel construction with electro-hydraulic cab tilt. High tensile steel used for cab underframe.
- · Complies with ECE-R29 cab strength standard.
- Full floating cab with coil spring suspension and hydraulic shock absorbers.
- · Heavy duty non slip entry steps.
- 90° opening internally reinforced front doors.
- Water spray suppression guards and front mudflaps.
- · Laminated windscreen with shade band.
- Two speed windscreen wipers, with intermittent wipe mode.
- Halogen multi-reflector headlamps incorporating turn signals and front foglamps. Additional door mounted side indicator lamps.
- Combination brake, turn, reverse and marker lamps, registration plate illumination lamps. Extended wiring harness. Reverse alarm.
- Roof-mounted clearance lamps.
- Heated and powered exterior main mirrors with flat glass and additional powered convex "spot" mirrors.
- · Chrome grille.
- · Body coloured steel air dam bumper.
- . FUPD underun bar complies with ECE-R93.

#### **CAB INTERIOR**

- Isri 6860 air suspension driver's seat with pneumatic lumbar support, height, rake and automatic weight adjustment.
- Front passenger adjustable bucket seat and front centre seat with folding seat back
- 3-point lap sash seatbelts in all outboard seating positions. Driver seatbelt with pretensioner integrated with driver seat. Centre seat lap belts.
- · ADR 42 compliant sleeper with mattress.
- Driver airbag.
- . Door and roof pillar entry assist grips.
- Full interior trim, padded roof lining and vinyl floor covering. Overhead front storage compartments.
- Tilt/Telescopic adjustable steering column, soft feel urethane steering wheel.
- Electric windows.
- · Central locking with remote keyless entry.
- Twin cup holders. 24V cigarette lighter. Dashboard hook.
- Front door mounted storage pockets and driver's side ashtray.
- Centre console box with storage tray.
- Front passenger glovebox.
- Fully integrated auto control air conditioning and heater/demister with 4-speed fan and outlets for windscreen, side windows, face and floor.
- Fluorescent type interior lamp with On/Door/Off switch.
- 2 DIN, two speaker radio/CD/DVD Digital Audio Visual Entertainment (DAVE) unit with 6.2" LCD touch screen. DAB+ digital radio and fully integrated Bluetooth with voice recognition. 4GB internal storage for music files. USB/ SD card and auxilliary input connection provisions.
- DIN sized compartment for storage or for CB radio installation.

#### **ISUZU SATELLITE NAVIGATION**

information includes:

- · Points of interest and Isuzu truck dealer locations
- · Road safety alerts
- Speed limits and traffic signals
- Route selection based on entered information such as vehicle weight and dimensions

## **DRIVER CONTROLS**

- Key-operated engine start/stop and steering lock. Engine idle speed control.
- · Cross lock engage switch.
- Left side combination stalk: Windscreen wipers, washers and exhaust brake.
- Right side combination stalk: Turn signals, headlamps and cruise control.

#### INSTRUMENTATION

- Electronically driven speedometer and tachometer. Digital odometer with integrated dual tripmeter. Engine coolant temperature, fuel level and air pressure gauges.
- Warning lamps: Check engine, oil pressure, ABS, SRS airbag, alternator charge, service brakes, park brake, seatbelt unfastened, low air pressure, low fuel level, cab lock.
- Indicator lamps: Warm up system, high beam, exhaust brake, turn signals, cruise control.
- Multi information display. Shows service interval, vehicle systems status, instantaneous and average fuel consumption, hourmeter, voltmeter, time/ day/date and includes 40-120km/h adjustable vehicle speed warning.

## **GENUINE ACCESSORIES**

Include the following (extra cost, request a brochure and further details from your Isuzu dealer):

## **Digital Audio Visual Entertainment unit:**

- · Telematics system
- Supports up to four camera inputs, one camera and rear microphone input active when reversing. Reversing sensors.
- Tyre pressure monitoring system
- Cables for full iPod / iPhone / iPad compatibility and connection to other external audio visual devices

#### Other:

- Airbag compatible bullbar.
- Air deflector.

## **ISUZU CARE**

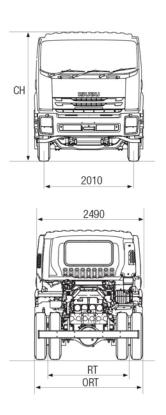
Isuzu Care gives truck owners access to products and services including Roadside Assist, Service Agreements, Extended Care, Extended Isuzu Assist and the Isuzu Care Centre. Call 1800 035 640.

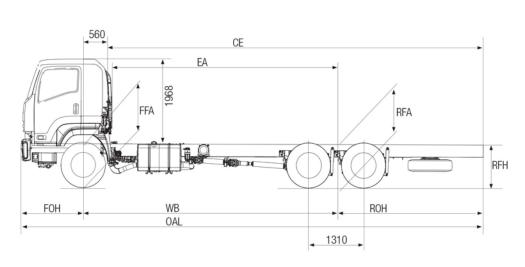


WEIGHTS (kg)								
Models	Ratings*		Loading Limi	t* (at ground)	Cab Chassis Weight #			
Models	GVM	GCM	Front	Rear	Front	Rear	Total	
FXL 240-350 LWB	24,000	38,000	6,600	18,100	3,910	3,095	7,005	

<sup>\*</sup> Vehicle ratings and front/rear weight limits are subject to government regulatory requirements and weight distribution analysis. Consult your Isuzu dealer to select the correct vehicle for your specific application. # Cab chassis only as supplied and including 10 litres of fuel.

DIMENSIONS (mm)								Turn Circle (m)					
Models	WB	OAL	F0H	ROH	EA	CE	RT	ORT	СН	FFA (unladen)	RFA (unladen)	RFH (unladen)	KERB TO KERB
FXL 240-350 LWB	6,010	10,990	1,480	3,500	5,330	8,950	1,840	2,445	2,995	920	1,040	1,060	22.7





PERFORMANCE (calculated - typical paved road)						
		Geared Speed* (top gear at peak power engine RPM)	Low Speed Gradeability (lowest forward gear assuming no wheel slip)	Engine Speed (top gear at 100km/h)		
FXL 240-350	At 24,000 kg GVM	106 km/h @ 2,000 RPM	49%	1,895 RPM		

<sup>\*</sup> Maximum speed achievable depends on vehicle frontal area as well as other factors. Consult your Isuzu dealer for more detailed information. Vehicle is speed limited to 100 km/h.

ISUZU WARRANTIES					
STANDARD <sup>1</sup>					
New Vehicle 3 years • 250,000km • 4,000 hours					
Cab Perforation Corrosion 3 years • unlimited km					
Isuzu Assist: 24 hour roadside assistance (3 years, unlimited km)*					
EXTENDED CARE <sup>2</sup>					
Extended Warranty: 5 years • 400,000km • 6,000 hours					
Isuzu Assist: 24 hour roadside assistance (5 years, unlimited km)					

ORDER CODES					
Model	Code				
FXL 240-350 LWB	FH-FXLJJ-D18				

¹ Subject to the conditions outlined in the IAL New Vehicle Warranty, the Isuzu FVZ and FVY models carry a standard factory warranty which covers the owner: (i) for the entire vehicle, for the first 36 months or 200,000 km or 3,000 hrs (whichever comes first), (ii) against cab perforation corrosion, for 36 months and unlimited kilometres. ² Extended Warranty as illustrated may be purchased to cover the owner against the failure of original components, but may exclude some components and expendable items such as oil, filters, etc. "Valid for three years from the date of new vehicle purchases. All Isuzu warranties are subject to mandatory prescribed terms under Australian Consumer law including customer guarantees. For more details visit the Isuzu website which explains Isuzu warranties in more detail, or alternatively

contact your local dealer. All warranties commence from date of delivery.

ISUZU AUSTRALIA LIMITED ABN 97 006 962 572 ("IAL"). The information in this spec sheet was correct at time of printing, but all measurements, specifications and equipment are subject to change without notice. Some equipment may have been changed and/or is available at extra cost. IAL may make changes at any time without notice, in prices, colours, materials, equipment and models. IAL makes all reasonable attempts to ensure the availability of all vehicles and equipment. The information in this spec sheet is general in nature. Your Isuzu dealer can confirm all measurements, specifications and vehicle / equipment availability upon request. To the extent permitted by the law, IAL is not liable to any person as result of reliance on the content of this spec sheet.



