

## NPR 45/55-155

## TRADEPACK



SWB PREMIUM TRADEPACK

Heavy duty aluminium tray / Heavy duty galvanised ladder racks Integrated load restraint anchor points / Headboard including rear window protector / Removable drop sides and rear tailgate Isuzu satellite navigation and reversing camera / Genuine Isuzu Bullbar and 3,500 kg rated towbar

## AUSTRALIA'S TOP SELLING TRUCK BRAND SINCE 1989.

ADVANCED TECHNOLOGY

seatbelt pretensioner

ECE-R29 compliant cab

Emissions: Euro V / ADR 80/03

Meets EEV emissions standard

Driver and passenger airbag with

Anti-lock Braking System (ABS)

Stability Control System (IESC)

## AT A GLANCE

- GVM
   4,500 kg / 5,500 kg

   GCM
   8,000 kg / 9,000 kg

   Power
   114 kW @ 2,600 rpm
- Torque 419 Nm @ 1,600 2,600 rpm

## UPGRADE OPTIONS Premium Pack:

Quick Silver cab colour

Automated Manual Transmission (AMT)

Cruise control and instrument panel multi-information display Powder coated lockable underbody mounted storage box Underbody mounted 23L water tank and soap dispenser

Foldaway rear access step



\_We

Anti Skid Regulator (ASR) Hill Assist - except premium pack Electric mirrors Front and rear stabiliser bars Driver suspension seat Cornering lamps





# NPR 45/55-155

# TRADEPACK

## DRIVELINE AND CHASSIS SPECIFICATIONS

## ENGINE: ISUZU 4HK1-TCN

Туре:		4 cylinder 16 valve SOHC			
Displacemer	nt:	5,193 cc			
Compression ratio:		17.5:1			
Bore x Stroke:		115 mm x 125 mm			
Max power	(DIN-NET):	114 kW (153 HP) @ 2,600 RPM			
	(JIS Gross):	118 kW (158 HP) @ 2,600 RPM			
Max torque	(Din-Net):	419 Nm (309 lb.ft) @ 1,600 - 2,600 RPM			
	(DIN-NET):	434 Nm (320 lb.ft) @ 1,600 - 2,600 RPM			

Induction system: Electronically controlled variable nozzle turbocharger with air-to-air intercooler.

**Fuel injection:** Direct injection high pressure common rail system. **Emission control system:** Cooled EGR with exhaust

Diesel Particulate Diffuser (DPD). ADR 80/03 (Euro V) compliant. EEV compliant.

## CLUTCH

### Standard model:

- Auto adjusting hydraulic control with vacuum assistance. Single plate 325 mm diameter.
- Total lining area: 966 cm<sup>2</sup>

#### **Premium Pack:**

 Fully automated hydraulically controlled wet clutch and fluid coupling with lock up.

## TRANSMISSION

#### ISUZU MYY-6E

• PTO provision on LHS of transmission case. PTO drive from counter gear.

• Gear ratios (:1)						
1st	2nd	3rd	4th	5th	6th	Rev
5.979	3.434	2.040	1.379	1.000	0.750	5.701

Standard model: 6 speed manual. Synchromesh on gears 1-6. Premium Pack: 6 speed Automated Manual Transmission (AMT) with both fully automatic and clutchless manual operation modes.

## **AXLES**

Front: Isuzu F031

- Reverse Elliot I-beam. 3,100 kg capacity.
- Rear: Isuzu R066
- Full floating Banjo type. Four differential pinions. 6,600 kg capacity.
- Drive ratio: 4.100:1

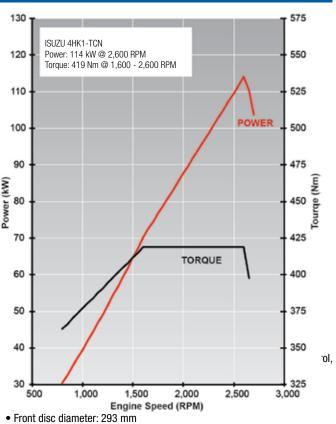
## **SUSPENSION**

#### Front:

- Single stage alloy steel taper leaf springs.
- Double acting hydraulic shock absorbers. Stabiliser bar.

#### Rear:

- Multi leaf main spring, taper leaf helper spring.
- Double acting hydraulic shock absorber. Stabiliser bar.



- Rear disc diameter: 293 mm
- 190 mm diameter drum park brake mounted on rear of transmission.
- Vacuum controlled exhaust brake.

## STEERING

- Power assisted recirculating ball steering.
- Gear ratio: 20.9:1
- Turns lock to lock: 5.4
- Maximum angle: 48° (inside wheel) / 35° (outside wheel)

## WHEELS AND TYRES

- 16 x 5.5J six stud steel wheels.
- 195/85R16 114/112L Michelin XJE4 Mix Energy Tubeless.
- Maximum tyre rating: Steer axle: 2,360 kg Drive axle: 4,480 kg
- 1 frame mounted spare wheel and tyre assembly.

#### **CHASSIS FRAME**

- Cold rivetted ladder frame. SAPH440 weldable steel sidemembers. Parallel side rails and rivetless top flange.
- Frame dimensions: Side rail (mm): 216 x 70 x 6.0 Rear frame width (mm): 850

### FUEL TANK

- Frame mounted 100L steel fuel tank.
- Lockable fuel cap.

## **ELECTRICAL SYSTEM**

- 24 volt electrical system.
- 90 amp alternator.
- 4.5 kW starter motor.
- 2 x 80D26L (630 CCA) batteries connected in series.

## CABIN SPECIFICATIONS AND APPOINTMENTS

### **CAB EXTERIOR**

- All steel construction. High tensile steel used for cab underframe. Manual cab tilt to 45° with torsion bar assistance.
- · Complies with ECE-R29 cab strength standard.
- Liquid filled front and rear cab mounts.
- · Heavy duty non slip entry steps.
- 90° opening internally reinforced front doors.
- Water spray suppression guards and front mudflaps.
- · Laminated windscreen with shade band.
- Two speed windscreen wipers with intermittent wipe mode.
- Halogen multi-reflector headlamps incorporating turn signals. Additional door mounted integrated side indicator/cornering lamps.
- Combination brake, turn, reverse and marker lamps, registration plate illumination lamps. Extended wiring harness. Reverse alarm.
- · Roof-mounted clearance lamps.
- Heated and powered exterior main mirrors with flat glass and additional independently adjustable convex "spot" mirrors.
- Chrome grille.
- Front foglamps.

#### **CAB INTERIOR**

- Contoured adjustable driver's bucket seat with mechanical suspension rated to 130kg.
- · Front passenger bench seat with 2 seat capacity.
- 3-point lap sash seatbelts in all outboard seating positions. Driver and outboard front passenger seatbelts fitted with pretensioner. Centre seat lap belts.
- Driver and outboard front passenger airbag.
- Premium Pack: Driver's footrest.
- · Door and roof pillar entry assist grips.
- Full interior trim, padded roof lining and vinyl floor covering. Driver and passenger windscreen header storage shelf.
- Tilt/Telescopic adjustable steering column, soft feel urethane steering wheel.
- Electric windows.
- Central locking with remote keyless entry and immobiliser.
- Twin cup holders. 24V cigarette lighter. Dashboard hook.
- Front door mounted storage pockets and driver's side ashtray.
- Centre console box with storage tray. Fold down storage tray behind centre seat backrest.
- Fully integrated auto control air conditioning and heater/demister with 4-speed fan and outlets for windscreen, side windows, face and floor.
- · Fluorescent type interior lamp with On/Door/Off switch.
- 2 DIN, two speaker radio/CD/DVD Digital Audio Visual Entertainment (DAVE) unit with 6.2" LCD touch screen. DAB+ digital radio and fully integrated Bluetooth with voice recognition. 4GB internal storage for music files. USB/ SD card and auxilliary input connection provisions.
- DIN sized compartment for storage or for CB radio installation.

#### **ISUZU SATELLITE NAVIGATION**

Integrated with radio/CD multimedia unit. Displayed information includes:

- Points of interest and Isuzu truck dealer locations.
- · Road safety alerts.

#### • Speed limits and traffic signals.

 Route selection based on entered information such as vehicle weight and dimensions.

## **DRIVER CONTROLS**

- Key-operated engine start/stop and steering lock. Engine idle speed control.
- Hill Assist slow/fast engagement control and on/off switch except Premium pack.
- ASR and IESC on/off.
- DPD regeneration.
- Premium Pack: AMT slow/fast gear engagement control, 1st gear start and normal/economy gear selection modes.
- Left side combination stalk: Windscreen wipers, washers and exhaust brake.
- Right side combination stalk: Turn signals and headlamps.
   Premium Pack: Cruise control.

## INSTRUMENTATION

- Electronically driven speedometer and tachometer. Digital odometer with integrated dual tripmeter. Engine coolant temperature and fuel level gauges.
- Warning lamps: Check engine, oil pressure, ABS, SRS airbag, alternator charge, service brakes, park brake, seat belt unfastened, low fuel level.
   Premium pack: Check AMT.
- Indicator lamps: Hill Assist (except premium pack), warm up system, high beam, ASR, IESC, DPD status, exhaust brake, turn signals. Premium pack: econo-mode, 1st gear start, cruise control.
- Premium Pack: Gear selection display.

• **Premium Pack:** Multi information display. Shows service interval, instantaneous and average fuel consumption, DPD bar chart, hourmeter, voltmeter, time/day/date and includes 40-120km/h adjustable vehicle speed warning.

## **OPTIONS AND GENUINE ACCESSORIES**

Include the following (extra cost, request a brochure and further details from your Isuzu dealer):

#### Tradepack body:

- · Foldaway rear access steps (additional for premium model).
- Storage boxes mounted in tray.
- Underbody mounted 23L water tank and soap dispenser (standard model only).

#### **Digital Audio Visual Entertainment unit:**

- Supports up to three additional camera inputs. Reversing sensors.
- Tyre pressure monitoring system.
- Cables for full iPod/iPhone/iPad compatibility and connection to other external audio visual devices.

## **ISUZU CARE**

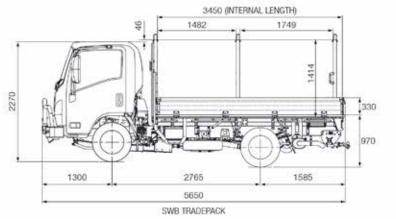
Isuzu Care gives truck owners access to products and services including Roadside Assist, Service Agreements, Extended Care, Extended Isuzu Assist and the Isuzu Care Centre. Call 1800 035 640.




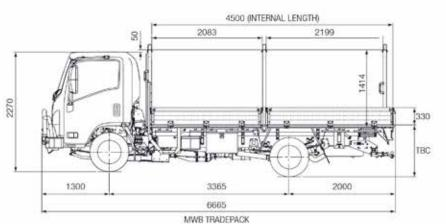
WEIGHTS (kg)							
Models	Ratings*		Loading Limit* (at ground)		Cab Chassis Weight #		
Wouers	GVM	GCM	Front	Rear	Front	Rear	Total
NPR 45/55-155 SWB TRADEPACK	4,500 / 5,500	8,000 / 9,000	2,360	4,480	1,775	1,095	2,870
NPR 45/55-155 SWB PREMIUM TRADEPACK	4,500 / 5,500	8,000 / 9,000	2,360	4,480	1,785	1,140	2,925
NPR 45/55-155 MWB TRADEPACK	4,500 / 5,500	8,000 / 9,000	2,360	4,480	1,790	1,175	2,965
NPR 45/55-155 MWB PREMIUM TRADEPACK	4,500 / 5,500	8,000 / 9,000	2,360	4,480	1,815	1,200	3,015

\* Vehicle ratings and front/rear weight limits are subject to government regulatory requirements and weight distribution analysis. Consult your lsuzu dealer to select the correct vehicle for your specific application. # Cab chassis only as supplied and including 10 litres of fuel.









#### PERFORMANCE (calculated – typical paved road)

		Geared Speed* (top gear at peak power engine RPM)	Low Speed Gradeability (lowest forward gear assuming no wheel slip)	Engine Speed (top gear at 100km/h)			
NPR 45-155 TRADEPACK	At 4,500 kg GVM	114 km/h @ 2,600 RPM	58%	2,275 RPM			
NPR 55-155 TRADEPACK	At 5,500 kg GVM	114 km/h @ 2,600 RPM	47%	2,275 RPM			

\*Maximum speed achievable depends on vehicle frontal area as well as other factors. Consult your lsuzu dealer for more detailed information.

ISUZU WARRANTIES			ORDER CODES		
STANDARD <sup>1</sup>			Model	Code	
New Vehicle	3 years • 100,000km • 2,000 hours		NPR 45/55-155 SWB TRADEPACK	NH-NPRAB-A35	
			NPR 45/55-155 SWB PREMIUM TRADEPACK	NH-NPRAB-Z35	
Isuzu Assist: 24 hour roadside assistance (3 years, unlimited km)*			NPR 45/55-155 MWB TRADEPACK	NH-NPRAB-B35	
EXTENDED CARE <sup>2</sup>			NPR 45/55-155 MWB PREMIUM TRADEPACK	NH-NPRAB-D35	
Extended Warranty: 5 years • 250,000km • 4,500 hours					
Isuzu Assist: 24 hour roadside assistance (5 years, unlimited km)					

'Subject to the conditions outlined in the IAL New Vehicle Warranty, the Isuzu NPR models carry a standard factory warranty which covers the owner: (i) for the entire vehicle, for the fir st 36 months or 100,000 km or 2,000 hrs (whichever comes fir st). (ii) against cab perforation corrosion, for 36 months and unlimited kilometres. 'Extended Warranty as illustrated may be purchased to cover the owner against the failure of original components, but may exclude some components and expendable items such as oil, filters, etc. Please consult with your Isuzu Dealer for full details obtained from a dedicated brochure available to customers. 'Valid for three years from the date of new vehicle purchases. All lusur warranties are subject to mandatory prescribed terms under Australian Consumer law including customer guarantees. For more details visit the Isuzu website which explains Isuzu warranties in more detail, or alternatively contact your local dealer. All warranties commence from date of delivery.

ISUZU AUSTRALLA LIMITED ABN 97 006 962 572 ("IAL"). The information in this spec sheet was correct at time of printing, but all measurements, specifications and equipment are subject to change without notice. Some equipment may have been changed and/or is available at extra cost. IAL may make changes at any time without notice, in prices, colours, materials, equipment and models. IAL makes all reasonable attempts to ensure the availability of all vehicles and equipment. The information in this spec sheet is general in nature. Your Isuzu dealer can confirm all measurements, specifications and vehicle / equipment and analability upon request. To the extent permitted by the law, IAL is not liable to any person as result of reliance on the content of this spec sheet.





December 2015, ARK0856