

FVR 1000 4X2 FVD 1000 4X2



FVR 1000

AUSTRALIA'S TOP SELLING TRUCK BRAND SINCE 1989.

AT A GLANCE

| GVM | 16,500 kg |
|--------|--------------------|
| GCM | 32,000 kg |
| Power | 221 kW @ 2,400 rpm |
| Torque | 981 Nm @ 1,450 rpm |

ADVANCED TECHNOLOGY

Emissions: Euro V / ADR 80/03 Meets EEV emissions standard Driver and passenger airbag with seatbelt pretensioner ADR 42 compliant sleeper with mattress ECE-R29 compliant cab ECE-R93 compliant Front Underun Protection Device (FUPD) Anti-lock Braking System (ABS)



Hill Start Aid (HSA) - except auto model Electric mirrors Electro-hydraulic cab tilt Coil spring cab suspension Front stabiliser bar Rear stabiliser bar (FVR model) Cruise control Isri 6860 seat with integrated seatbelt Cornering lamps

RELIABILITY IS EVERYTHING



F∨R Medium | Long | Auto F∨D Long | Auto | Long Auto

DRIVELINE AND CHASSIS SPECIFICATIONS

ENGINE: SITEC SERIES III 295 (ISUZU 6HK1-TCS)

| | | · · · · · · · · · · · · · · · · · · · | | | | |
|---------------|--------------|---------------------------------------|--|--|--|--|
| Туре: | | 6 cylinder 24 valve SOHC | | | | |
| Displacement: | | 7,790 cc | | | | |
| Compression | n Ratio: | 17.5:1 | | | | |
| Bore x Strok | e: | 115 x 125 mm | | | | |
| Max power | (DIN-NET): | 221 kW (296 HP) @ 2,400 RPM | | | | |
| | (JIS Gross): | 228 kW (306 HP) @ 2,400 RPM | | | | |
| Max torque | (DIN-NET): | 981 Nm (724 lb.ft) @ 1,450 RPM | | | | |
| | (JIS Gross): | 1.014 Nm (748 lb.ft) @ 1.450 BPM | | | | |

Induction system: Electronically controlled variable nozzle turbocharger with air-to-air intercooler.

Fuel injection: Direct injection high pressure common rail system. Emission control system: Cooled EGR with exhaust Diesel Particulate Diffuser (DPD). ADR 80/03 (Euro V) compliant. EEV compliant.

CLUTCH (MANUAL TRANSMISSION MODEL)

• Air assisted hydraulic control. Single plate 381 mm diameter.

Total lining area: 1,363 cm²

TRANSMISSION

ZF 9 S 1110 TO

- 9 speed with air assisted shift.
- Synchromesh on gears 1-8. Repeat 'H' shift pattern.
- PTO provision at rear of transmission case.
- Gear ratios (:1) Crawler: 9.48

| 0.0 0. | | ., e.a | | | | | | |
|--------|--------|----------|----------|------|------|------|------|------|
| 1st | 2nd | 3rd | 4th | 5th | 6th | 7th | 8th | Rev |
| 6.58 | 4.68 | 3.48 | 2.62 | 1.89 | 1.35 | 1.00 | 0.75 | 8.97 |
| ALLISO | N 3000 | SERIES (| auto moo | del) | | | | |

- 6 speed automatic. 5th generation electronic controls with adaptive shift.
- LHS and top PTO openings on transmission bellhousing. Engine driven PTO drive gear.

| Gear rate | atios (:1) | | | | | |
|-------------------------------|------------|------|------|------|------|------|
| 1st | 2nd | 3rd | 4th | 5th | 6th | Rev |
| 3.49 | 1.86 | 1.41 | 1.00 | 0.75 | 0.65 | 5.03 |

AXLES

Front: MERITOR

· FG941 reverse Elliot I-beam. 6,600 kg capacity.

Rear: MERITOR

- RS-23-161G. 10,400 kg capacity.
- Drive ratio: 5.63:1 (manual model), 6.43:1 (auto model)

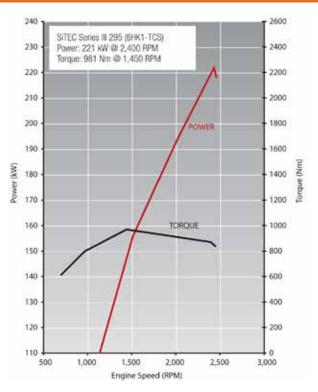
SUSPENSION

Front:

- Single stage alloy steel taper leaf springs.
- Double acting hydraulic shock absorbers. Stabiliser bar.
- Rear (FVR 1000):
- Multi leaf main spring, multi leaf helper spring. Stabiliser bar. Rear (FVD 1000):
- Hendrickson HAS230 airbag. 10,400 kg capacity at ground.
- Outboard mounted double acting shock absorbers.

BRAKES

- Meritor 'Q-Plus' dual circuit full air 'S-cam' front and rear drum brakes with auto slack adjusters.
- ABS.
- Hill Start Aid (HSA) except auto model.
- Front drum size: 419 x 127 mm



- Rear drum size: 419 x 178 mm
- Spring park brake.
- Air controlled exhaust brake.

Air dryer. STEERING

- · Power assisted recirculating ball steering.
- Gear ratio: 22.4:1
- Turns lock to lock: 5.4
- Maximum angle: 45° (inside wheel) / 35° (outside wheel)

WHEELS AND TYRES

- 22.5 x 8.25 ten stud ISO standard steel wheels.
- Steer axle: 295/80R22.5 152/148M Michelin XZE2 Tubeless
- Drive axle: 11R22.5 148/145L Michelin X Multi D Tubeless
- Maximum tyre rating:
 - Steer axle: 7,100 kg

Drive axle: 11,600 kg

• Spare wheel and XZE2 tyre assembly with winch type carrier.

CHASSIS FRAME

- Cold rivetted ladder frame with parallel side rails.
- Frame sidemember material:
 - Medium and auto: HT540A Long: SAPH440
- Frame dimensions:
 Medium and auto:

Side rail (mm): 254 x 85 x 8.0, Rear frame width (mm): 850

Side rail (mm): 258 x 85 x 10, Rear frame width (mm): 850

FUEL TANK

- Frame mounted fuel tank. 200L steel (medium & auto), 400L aluminium (FVD long / FVD long auto).
- · Lockable fuel cap.

ELECTRICAL SYSTEM

- 24 volt electrical system.
- Manual model: 60 amp alternator. Auto model: 90 amp alternator.
- 24 Volt, 4.5 kW starter motor.
- 2 x 115E41L (651 CCA) batteries connected in series.
- Underdash CAN interface unit and connector. SAE J1939 protocol.
- Facilitates connection to a Fleet Management System (FMS) (not supplied).

CABIN SPECIFICATIONS AND APPOINTMENTS

CAB EXTERIOR

- All steel construction with electro-hydraulic cab tilt. High tensile steel used for cab underframe.
- Complies with ECE-R29 cab strength standard.
- Full floating cab with coil spring suspension and hydraulic shock absorbers.
- Heavy duty non slip entry steps.
- 90° opening internally reinforced front doors.
- · Water spray suppression guards and front mudflaps.
- · Laminated windscreen with shade band.
- Two speed windscreen wipers, with intermittent wipe mode.
- Halogen multi-reflector headlamps incorporating turn signals and front foglamps. Additional door mounted side indicator lamps.
- Combination brake, turn, reverse and marker lamps, registration plate illumination lamps. Extended wiring harness. Reverse alarm.
- Roof-mounted clearance lamps.
- Heated and powered exterior main mirrors with flat glass and additional powered convex "spot" mirrors.
- Body coloured grille.
- Body coloured steel air dam bumper with side cornering lamps.
- FUPD underun bar complies with ECE-R93.

CAB INTERIOR

- Isri 6860 air suspension driver's seat with pneumatic lumbar support, height, rake and automatic weight adjustment.
- Front passenger adjustable bucket seat and front centre seat with folding seat back.
- 3-point lap sash seatbelts in all outboard seating positions. Driver seatbelt with pretensioner integrated with driver seat. Outboard front passenger seatbelt fitted with pretensioner. Centre seat lap belts.
- · ADR 42 compliant sleeper with mattress.
- Driver and outboard front passenger airbag.
- Door and roof pillar entry assist grips.
- Full interior trim, padded roof lining and vinyl floor covering. Driver and passenger windscreen header storage shelf.
- Tilt/Telescopic adjustable steering column, soft feel urethane steering wheel.
- Electric windows.
- · Central locking with remote keyless entry and immobiliser.
- Twin cup holders. 24V cigarette lighter. Dashboard hook.
- Front door mounted storage pockets and driver's side ashtray.
- Centre console box with storage tray. Fold down storage tray behind centre seat backrest.
- Fully integrated auto control air conditioning and heater/demister with 4-speed fan and outlets for windscreen, side windows, face and floor.
- · Fluorescent type interior lamp with On/Door/Off switch.

- 2 DIN, two speaker radio/CD/DVD Digital Audio Visual Entertainment (DAVE) unit with 6.2" LCD touch screen.
 DAB+ digital radio and fully integrated Bluetooth with voice recognition. 4GB internal storage for music files. USB/SD card and auxiliary input connection provisions.
- DIN sized compartment for storage or for CB radio installation.

DRIVER CONTROLS

- Key-operated engine start/stop and steering lock. Engine idle speed control.
- HSA slow/fast engagement control and on/off switch- except auto model.
- DPD regeneration.
- Pushbutton gear selection control (auto model).
- Left side combination stalk: Windscreen wipers, washers and exhaust brake.
- Right side combination stalk: Turn signals, headlamps and cruise control.

INSTRUMENTATION

- Electronically driven speedometer and tachometer. Digital odometer with integrated dual tripmeter. Engine coolant temperature, fuel level and air pressure gauges.
- Warning lamps: Check engine, oil pressure, ABS, SRS airbag, alternator charge, service brakes, park brake, seatbelt unfastened, low air pressure, low fuel level, cab lock.
- Indicator lamps: HSA (except auto model), warm up system, high beam, DPD status, exhaust brake, turn signals, cruise control.
- Multi-information display. Shows service interval, instantaneous and average fuel consumption, DPD bar chart, hourmeter, voltmeter, time/day/ date and includes 40-120 km/h adjustable vehicle speed warning.

OPTIONS AND GENUINE ACCESSORIES

Include the following (extra cost, request a brochure and further details from your Isuzu dealer):

Digital Audio Visual Entertainment unit:

- Isuzu satellite navigation including three years of free updates.
- Up to four reversing cameras one with audio for reversing. Reversing sensors.
- Tyre pressure monitoring system.
- Cables for full iPod / iPhone / iPad compatibility and connection to other external audio visual devices.

Other:

- Airbag compatible bullbar.
- Air deflector.
- Rear axle cross lock.

ISUZU CARE

Isuzu Care gives truck owners access to products and services including Roadside Assist, Service Agreements, Extended Care, Extended Isuzu Assist and the Isuzu Care Centre. Call 1800 035 640.

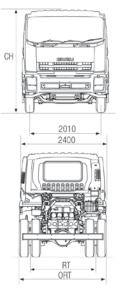


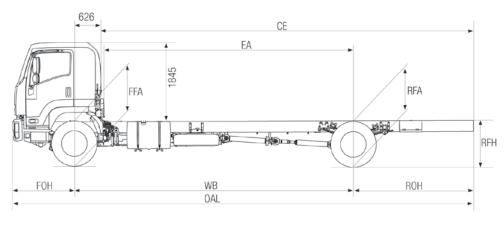
WEIGHTS (kg)

| Models | Rati | ngs* | Loading Limi | t* (at ground) | Cab Chassis Mass # | | | |
|--------------------|--------|--------|--------------|----------------|--------------------|-------|-------|--|
| WOUEIS | GVM | GCM | Front | Rear Front | | Rear | Total | |
| FVR 1000 Medium | 16,500 | 32,000 | 6,600 | 10,400 | 3,235 | 2,035 | 5,270 | |
| FVR 1000 Auto | 16,500 | 32,000 | 6,600 | 10,400 | 3,495 | 2,030 | 5,525 | |
| FVR 1000 Long | 16,500 | 32,000 | 6,600 | 10,400 | 3,515 | 2,200 | 5,715 | |
| FVD 1000 Auto | 16,500 | 32,000 | 6,600 | 10,400 | 3,445 | 1,870 | 5,315 | |
| FVD 1000 Long | 16,500 | 32,000 | 6,600 | 10,400 | 3,505 | 2,050 | 5,555 | |
| FVD 1000 Long Auto | 16,500 | 32,000 | 6,600 | 10,400 | 3,585 | 2,085 | 5,670 | |

* Vehicle ratings and front/rear weight limits are subject to government regulatory requirements and weight distribution analysis. 16,500 kg is maximum optional GVM rating. Consult your Isuzu dealer to select the correct vehicle for your specific application. # Cab chassis only as supplied and including 10 litres of fuel.

| DIMENSIONS (mm) Turn Circle (m) | | | | | | | | | | | | | |
|---------------------------------|-------|--------|-------|-------|-------|-------|-------|-------|-------|------------------|------------------|------------------|-----------------|
| Models | WB | OAL | FOH | ROH | EA | CE | RT | ORT | СН | FFA (unladen) | RFA (unladen) | RFH (unladen) | KERB TO KERB |
| FVR 1000 Medium | 4,250 | 7,405 | 1,440 | 1,715 | 3,550 | 5,340 | 1,840 | 2,445 | 2,850 | 1,000 | 1,085 | 1,110 | 14.8 |
| FVR 1000 Auto | 5,550 | 9,255 | 1,440 | 2,265 | 4,850 | 7,190 | 1,840 | 2,445 | 2,850 | 1,000 | 1,085 | 1,120 | 19.4 |
| FVR 1000 Long | 6,500 | 10,740 | 1,440 | 2,800 | 5,800 | 8,675 | 1,840 | 2,445 | 2,850 | 1,000 | 1,085 | 1,120 | 22.7 |
| FVD 1000 Auto | 5,550 | 9,255 | 1,440 | 2,265 | 4,850 | 7,190 | 1,840 | 2,445 | 2,850 | 1,000 | 1,010 | 1,010 | 19.4 |
| FVD 1000 Long / Long Auto | 6,500 | 10,740 | 1,440 | 2,800 | 5,800 | 8,675 | 1,840 | 2,445 | 2,850 | 1,000 | 1,010 | 1,010 | 22.7 |





| PERFORMANCE (calculated - typical paved road) | | | | | | | |
|---|------------------|--|---------------------------------------|-----------|--|--|--|
| | | Low Speed Gradeability (lowest forward gear assuming no wheel slip) | Engine Speed (top gear at 100km/h) | | | | |
| FVR / FVD 1000 | At 16,500 kg GVM | 110 km/h @ 2,400 RPM | 57% | 2,180 RPM | | | |
| FVR / FVD 1000 Auto | At 16,500 kg GVM | 111 km/h @ 2,400 RPM | 47% | 2,160 RPM | | | |

| ISUZU WARRAN | ORDER COD | IES | | | |
|--|---|-----------------|--------------|--------------------|--------------|
| STANDARD ¹ | | Model | Code | Model | Code |
| New Vehicle | 3 years • 200,000km • 3,000 hours | FVR 1000 Medium | FH-FVRJZ-B14 | FVD 1000 Auto | FH-FVDJZ-M14 |
| Cab Perforation Corrosion | tion Corrosion 3 years • unlimited km's | | FH-FVRJZ-M14 | FVD 1000 Long | FH-FVDJZ-D14 |
| Isuzu Assist: 24 hour roadside assistance (3 years, unlimited km's)* | | FVR 1000 Long | FH-FVRJZ-D14 | FVD 1000 Long Auto | FH-FVDJZ-N14 |
| EXTENDED CARE ² | | | | | |

Extended Warranty: 5 years • 350,000km • 5,500 hours

Isuzu Assist: 24 hour roadside assistance (5 years, unlimited km's)

¹ Subject to the conditions outlined in the IAL New Vehicle Warranty, the Isuzu FVR and FVD models carry a standard factory warranty which covers the owner: (i) for the entire vehicle, for the first 36 months or 200,000 km or 3,000 hrs (whichever comes first). (ii) against cab perforation corrosion, for 36 months and unlimited kilometres. ² Extended Warranty as illustrated may be purchased to cover the owner against the failure of original components, but may exclude some components and expendable items such as oil, filters, etc. "Valid for three years from the date of new vehicle purchases. All Isuzu warranties are subject to mandatory prescribed terms under Australian Consumer law including customer guarantees. For more details visit the Isuzu website which explains Isuzu warranties in more detail, or alternatively contact your local dealer. All warranties commence from date of deliverv.

local dealer. All warranties commence from date of delivery. ISUZU AUSTRALIA LIMITED ABN 97 006 982 572 ("IAL"). The information in this spec sheet was correct at time of printing, but all measurements, specifications and equipment are subject to change without notice. Some equipment may have been changed and/or is available at extra cost. IAL may make changes at any time without notice, in prices, colours, materials, equipment and models. IAL makes all reasonable attempts to ensure the availability of all vehicles and equipment. The information in this spec sheet is general in nature. Your Isuzu dealer can confirm all measurements, specifications and vehicle / equipment availability upon request. To the extent permitted by the law, IAL is not liable to any person as result of reliance on the content of this spec sheet. March 2014. ARK0752



