

# FXR 1000 4X2 FXD 1000 4X2



FXD 1000

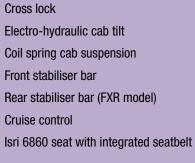
# AUSTRALIA'S TOP SELLING TRUCK BRAND SINCE 1989.

## AT A GLANCE

GVM	16,500 kg
GCM	36,000 kg
Power	257 kW @ 2,000 rpm
Torque	1,422 Nm @ 1,400 rpm

## **ADVANCED TECHNOLOGY**

Emissions: Euro V / ADR 80/03 Driver airbag with seatbelt pretensioner ADR 42 compliant sleeper with mattress ECE-R29 compliant cab ECE-R93 compliant Front Underun Protection Device (FUPD) Anti-lock Braking System (ABS)



RELIABILITY IS EVERYTHING



# FXR Long FXD Long

## DRIVELINE AND CHASSIS SPECIFICATIONS

## ENGINE: SITEC SERIES III 350 (ISUZU 6UZ1-TCN)

Туре:		6 cylinder 24 valve SOHC
Displacemer	ıt:	9,839 cc
Compression	n Ratio:	17.5:1
Bore x Strok	e:	120 x 145 mm
Max power	(DIN-NET):	257 kW (345 HP) @ 2,000 RPM
	(JIS Gross):	265 kW (355 HP) @ 2,000 RPM
Max torque	(DIN-NET):	1,422 Nm (1,049 lb.ft) @ 1,400 RPM
	(IIS Gross)	1 472 Nm (1 086 lb ft) @ 1 400 BPM

**Induction system:** Electronically controlled variable nozzle turbocharger with air-to-air intercooler.

Fuel injection: Direct injection high pressure common rail system. Emission control system: Cooled EGR with exhaust Diesel Oxidation Catalyst (DOC). ADR 80/03 (Euro V) compliant.

## **CLUTCH**

- Air assisted hydraulic control. Single plate 432 mm diameter.
- Total lining area: 1,923 cm<sup>2</sup>

## TRANSMISSION

## ZF 9 S 1310 TO

- 9 speed with synchromesh on gears 1-8. Repeat 'H' shift pattern.
- PTO provision at rear of transmission case.

• Gear	ratios (: <sup>-</sup>	1) Crawle	r: 9.48					
1st	2nd	3rd	4th	5th	6th	7th	8th	Rev
6.58	4.68	3.48	2.62	1.89	1.35	1.00	0.75	8.97

## **AXLES**

#### Front: MERITOR

• FG941 reverse Elliot I-beam. 6,600 kg capacity.

#### Rear: MERITOR

- RS-23-161G. 10,400 kg capacity.
- Driver controlled cross lock.
- Drive ratio: 4.56:1

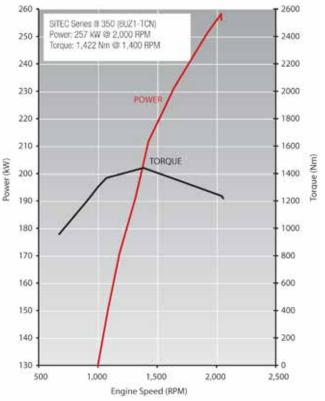
## **SUSPENSION**

#### Front:

- Single stage alloy steel taper leaf springs.
- Double acting hydraulic shock absorbers. Stabiliser bar. Rear (FXR 1000):
- Multi leaf main spring, multi leaf helper spring. Stabiliser bar.
- Rear (FXD 1000):
- Hendrickson HAS230 airbag. 10,400 kg capacity at ground.
- Outboard mounted double acting shock absorbers.

#### BRAKES

- Meritor 'Q-Plus' dual circuit full air 'S-cam' front and rear drum brakes with auto slack adjusters.
- ABS.
- Front drum size: 419 x 127 mm
- Rear drum size: 419 x 178 mm
- Spring park brake.
- Air controlled exhaust brake.
- Air dryer.



#### **STEERING**

- Power assisted recirculating ball steering.
- Gear ratio: 18.5:1
- Turns lock to lock: 3.7
- Maximum angle: 40° (inside wheel) / 32° (outside wheel)

## WHEELS AND TYRES

- 22.5 x 8.25 ten stud ISO standard steel wheels.
- Steer axle: 295/80R22.5 152/148M Michelin XZE2 Tubeless
- Drive axle: 11R22.5 148/145L Michelin X Multi D Tubeless
- Maximum tyre rating:
  - Steer axle: 7,100 kg
  - Drive axle: 11,600 kg
- · Spare wheel rim supplied with winch type carrier.

#### **CHASSIS FRAME**

- Cold rivetted ladder frame. HT540A high tensile weldable steel sidemembers.
- Frame dimensions:

Side rail (mm): 285 x 85 x 7.0 Rear frame width (mm): 850

## **FUEL TANK**

- Frame mounted 400L aluminium fuel tank.
- Lockable fuel cap.

## **ELECTRICAL SYSTEM**

- 24 volt electrical system.
- 60 amp alternator.
- 24 Volt, 5.0 kW starter motor.
- 2 x 115E41L (651 CCA) batteries connected in series.

## CABIN SPECIFICATIONS AND APPOINTMENTS

## **CAB EXTERIOR**

- All steel construction with electro-hydraulic cab tilt. High tensile steel used for cab underframe.
- Complies with ECE-R29 cab strength standard.
- Full floating cab with coil spring suspension and hydraulic shock absorbers.
- Heavy duty non slip entry steps.
- 90° opening internally reinforced front doors.
- Water spray suppression guards and front mudflaps.
- · Laminated windscreen with shade band.
- Two speed windscreen wipers, with intermittent wipe mode.
- Halogen multi-reflector headlamps incorporating turn signals and front foglamps. Additional door mounted side indicator lamps.
- Combination brake, turn, reverse and marker lamps, registration plate illumination lamps. Extended wiring harness. Reverse alarm.
- Roof-mounted clearance lamps.
- Heated and powered exterior main mirrors with flat glass and additional powered convex "spot" mirrors.
- Chrome grille.
- Body coloured steel air dam bumper.
- FUPD underun bar complies with ECE-R93.

#### **CAB INTERIOR**

- Isri 6860 air suspension driver's seat with pneumatic lumbar support, height, rake and automatic weight adjustment.
- Front passenger adjustable bucket seat and front centre seat with folding seat back.
- 3-point lap sash seatbelts in all outboard seating positions. Driver seatbelt with pretensioner integrated with driver seat. Centre seat lap belts.
- ADR 42 compliant sleeper with mattress.
- Driver airbag.
- Door and roof pillar entry assist grips.
- Full interior trim, padded roof lining and vinyl floor covering. Overhead front storage compartments.
- Tilt/Telescopic adjustable steering column, soft feel urethane steering wheel.
- Electric windows.
- Central locking with remote keyless entry.
- Twin cup holders. 24V cigarette lighter. Dashboard hook.
- · Front door mounted storage pockets and driver's side ashtray.
- Centre console box with storage tray.
- Front passenger glovebox.
- Fully integrated auto control air conditioning and heater/demister with 4-speed fan and outlets for windscreen, side windows, face and floor.
- Fluorescent type interior lamp with On/Door/Off switch.
- 2 DIN, two speaker radio/CD/DVD Digital Audio Visual Entertainment (DAVE) unit with 6.2" LCD touch screen. DAB+ digital radio and fully integrated Bluetooth with voice recognition. 4GB internal storage for music files. USB/ SD card and auxiliary input connection provisions.
- DIN sized compartment for storage or for CB radio installation.

## **DRIVER CONTROLS**

- Key-operated engine start/stop and steering lock. Engine idle speed control.
- Cross lock engage switch.
- Left side combination stalk: Windscreen wipers, washers and exhaust brake.
- Right side combination stalk: Turn signals, headlamps and cruise control.

#### **INSTRUMENTATION**

- Electronically driven speedometer and tachometer. Digital odometer with integrated dual tripmeter. Engine coolant temperature, fuel level and air pressure gauges.
- Warning lamps: Check engine, oil pressure, ABS, SRS airbag, alternator charge, service brakes, park brake, seatbelt unfastened, low air pressure, low fuel level, cab lock.
- Indicator lamps: Warm up system, high beam, exhaust brake, turn signals, cruise control.
- Multi-information display. Shows service interval, instantaneous and average fuel consumption, hourmeter, voltmeter, time/day/date and includes 40-120 km/h adjustable vehicle speed warning.

#### **OPTIONS AND GENUINE ACCESSORIES**

Include the following (extra cost, request a brochure and further details from your Isuzu dealer):

#### **Digital Audio Visual Entertainment unit:**

- Isuzu satellite navigation including three years of free updates.
- Supports up to four camera inputs, one camera and rear microphone input active when reversing. Reversing sensors.
- Tyre pressure monitoring system.
- Cables for full iPod / iPhone / iPad compatibility and connection to other external audio visual devices.

#### Other:

- Airbag compatible bullbar.
- Air deflector.

## **ISUZU CARE**

Isuzu Care gives truck owners access to products and services including Roadside Assist, Service Agreements, Extended Care, Extended Isuzu Assist and the Isuzu Care Centre. Call 1800 035 640.

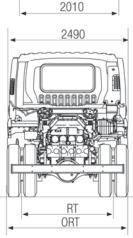


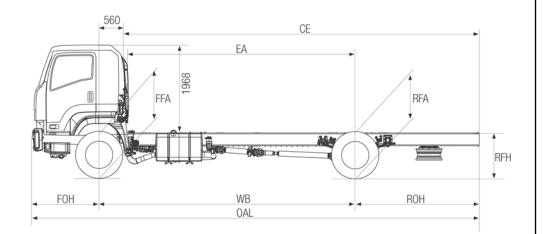
WEIGHTS (kg)								
Models	Rati	ngs*	Loading Limi	t* (at ground)	Cab Chassis Mass #			
wouers	GVM	GCM	Front	Rear	Front	Rear	Total	
FXR 1000 Long	16,500	36,000	6,600	10,400	3,985	2,020	6,005	
FXD 1000 Long	16,500	36,000	6,600	10,400	3,995	1,890	5,885	

\*Vehicle ratings and front/rear weight limits are subject to government regulatory requirements and weight distribution analysis. 16, 500 kg is maximum optional GVM rating. Consult your Isuzu dealer to select the correct vehicle for your specific application. # Cab chassis only as supplied and including 10 litres of fuel.

DIMENSIONS (mm)									Turn Circle (m)				
Models	WB	OAL	FOH	ROH	EA	CE	RT	ORT	СН	FFA (unladen)	RFA (unladen)	RFH (unladen)	KERB TO KERB
FXR 1000 Long	5,740	10,000	1,480	2,780	5,060	7,960	1,840	2,445	2,980	920	1,115	1,160	21.7
FXD 1000 Long	5,740	10,000	1,480	2,780	5,060	7,960	1,840	2,445	2,980	920	1,035	1,060	21.7







PERFORMANCE (calculated - typical paved road)								
		Geared S (top gear at peak po		Low Speed Gradeability (lowest forward gear assuming no wheel slip)		Engine Speed (top gear at 100km/h)		
FXR / FXD 1000	D 1000 At 16,500 kg GVM 113 km/h		2,000 RPM	67%		1,765 RPM		
ISUZU WARRAN	TIES		ORDER	ODES				
STANDARD <sup>1</sup>			Model	Code				
New Vehicle	v Vehicle 3 years • 250,000km • 4,000 hours			ng FH-FXRJJ-D13				
Cab Perforation Corrosion	3 years • unlimited	FXD 1000 Lo	ng FH-FXDJJ-D13					
Isuzu Assist: 24 hour roadsic	le assistance (3 years, unlimited	km's)*						
EXTENDED CARE <sup>2</sup>								
Extended Warranty: 5 years • 400,000km • 6,000 hours								
Isuzu Assist: 24 hour roadside assistance (5 years, unlimited km's)								

1 Subject to the conditions outlined in the IAL New Vehicle Warranty, the Isuzu FXR and FXD models carry a standard factory warranty which covers the owner: (i) for the entire vehicle, for the first 36 months or 250,000 km or 4,000 hrs (whichever comes first). (ii) against cab perforation corrosion, for 36 months and unlimited kilometres. 2 Extended Warranty as illustrated may be purchased to cover the owner against the failure of original components, but may exclude some components and expendable items such as oil, filters, etc. "Valid for three years from the date of new vehicle purchases. All Isuzu warranties are subject to mandatory prescribed terms under Austratian Consumer law including customer guarantees. For more details visit the Isuzu website which explains lisuzu warranties in more detail, or alternatively contact your local dealer. All warranties commence from date of delivery.

ISUZU AUSTRALIA LIMITED ABN 97 006 962 572 ("IAL"). The information in this spec sheet was correct at time of printing, but all measurements, specifications and equipment are subject to change without notice. Some equipment may have been changed and/or is available at extra cost. IAL may make changes at any time without notice, in prices, colours, materials, equipment and models. IAL makes all reasonable attempts to ensure the availability of all vehicles and equipment. The information in this spec sheet is general in nature. Your Isuzu dealer can confirm all measurements, specifications and vehicle / equipment availability upon request. To the extent permitted by the law, IAL is not liable to any person as result of reliance on the content of this spec sheet. December 2015, ARK0871



