

# FYJ 300-350 Agitator Cab Chassis

Sat Nav fitted as standard



\* Satellite Navigation functions and maps provided at no extra cost, with up to four quarterly updates provided by user free download for the first three years of ownership, after which updates can be purchased at additional cost.

#### **AGITATOR PACKAGE (IALHO5) FEATURES**

#### **Power Take-Off:**

- Powauto PA44-1JBL11B33B fitted to top opening on transmission
- · Constant mesh continuous engagement
- All helical gears and tapered roller bearings
- 851Nm output torque rating
- Output speed 101% of engine

- Rotation direction same as engine (CCW when viewed from cab rear)
- Industry standard SAE 1410 drive flange

#### **Other Features:**

- In cab 12V power outlet
- In cab fire extinguisher
- Emergency warning triangles supplied
- Alarm activated when door open without handbrake applied
- Vocational transmission programming:
  - Auto selects neutral when stationary and park brake applied
  - Allows selection of drive from rest only if service brakes applied
- Roof mounted LED light bar and warning beacon
- 97dB multi-frequency reverse alarm

# AUSTRALIA'S TOP SELLING TRUCK BRAND SINCE 1989.

# AT A GLANCE

**GVM** 30,000 kg **GCM** 45,000 kg

257 kW @ 2,000 rpm Power

**Torque** 1,422 Nm @ 1,400 rpm

### ADVANCED TECHNOLOGY

Emissions: Euro V / ADR 80/03 Driver airbag with seatbelt pretensioner

ADR42 compliant sleeper with mattress

ECE-R29 compliant cab

ECE-R93 compliant Front Underun Coil spring cab suspension Protection Device (FUPD)

Anti-lock Braking System (ABS) Stability Control System (IESC)

Cross locks

Electro-hydraulic cab tilt

Front stabiliser bar

Load sharing front suspension equaliser with shock absorber

Cruise control

ISRI 6860 seat with integrated seatbelt







# FYJ 300-350 Agitator Cab Chassis

# DRIVELINE AND CHASSIS SPECIFICATIONS

#### **ENGINE: ISUZU 6UZ1-TCN**

Type: 6 cylinder 24 valve SOHC

**Displacement:** 9.839 cc **Compression Ratio:** 17.5:1 Bore x Stroke: 120 x 145 mm

257 kW (345 HP) @ 2,000 RPM Max power (DIN-NET):

(JIS Gross): 265 kW (355 HP) @ 2,000 RPM

(DIN-NET): 1,422 Nm (1,049 lb.ft) @ 1,400 RPM Max torque (JIS Gross): 1,472 Nm (1,086 lb.ft) @ 1,400 RPM

Induction system: Electronically controlled variable nozzle turbocharger

with air-to-air intercooler.

Fuel injection: Direct injection high pressure common rail system. Emission control system: Cooled EGR with exhaust Diesel Oxidation Catalyst (DOC). ADR 80/03 (Euro V) compliant.

#### **TRANSMISSION**

#### **ALLISON 4430 series**

- 6 speed automatic. 5th generation electronic controls with adaptive shift.
- Allison long life TranSynd synthetic fluid.
- LHS and top PTO openings on transmission bellhousing. Engine driven PTO drive gear.
- Gear ratios (:1)

1st 2nd 3rd 4th 5th 6th RV4.70 2.21 1.53 1.00 0.76 0.67 5.55

#### **AXLES**

#### Front: MERITOR

• 2x FG941 reverse Elliot I-beams. 6,600 kg capacity each.

#### Rear: MERITOR

- MT-14X tandem axle set, 18,100kg capacity.
- · Driver controlled inter-axle lock and cross locks on both axles.
- Drive ratio: 5.286:1

#### **SUSPENSION**

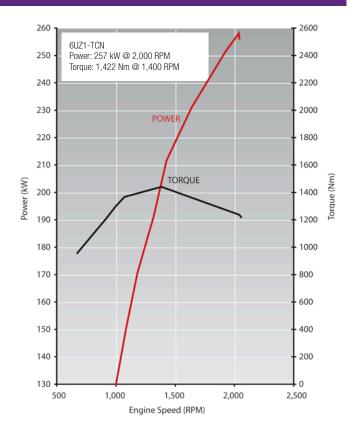
# Front:

- Single stage alloy steel taper-leaf springs.
- Double acting hydraulic shock absorbers fitted to both axles. Stabiliser bar fitted to 1st front axle.
- · Load sharing front suspension equalisers with shock absorber.

- Hendrickson HAS461 airbag, 20,865 kg capacity at ground.
- · Outboard mounted double acting shock absorbers.

#### **BRAKES**

- Meritor 'Q-Plus' dual circuit full air 'S-cam' front and rear drum brakes with auto slack adjusters.
- · ABS and Isuzu Electronic Stability Control (IESC).
- Front drum size: 419 x 152 mm
- Rear drum size: 419 x 178 mm
- · Spring park brake acting on all rear wheels.
- · Air controlled exhaust brake.
- · Air dryer.



### **STEERING**

- · Power assisted recirculating ball steering.
- Turns lock to lock: 3.8
- Overall gear ratio: 1st axle: 18.8:1, 2nd axle: 22.9:1
- Maximum angle:

1st axle: 40.0° (inside wheel) / 32.2° (outside wheel) 2nd axle: 34.0° (inside wheel) / 28.6° (outside wheel)

# **WHEELS AND TYRES**

- 22.5 x 7.50 ten stud ISO standard polished Alcoa aluminium wheels.
- 11R22.5 148/144M Yokohama Y785R Tubeless.
- · Maximum tyre rating:

Steer axle: 12,600 kg

Tandem drive axle set: 22,400 kg

#### **CHASSIS FRAME**

- Cold rivetted ladder frame. HT540A high tensile weldable steel sidemembers.
- · Frame dimensions:

Side rail (mm): 285 x 85 x 7.0 Rear frame width (mm): 850

#### **ELECTRICAL SYSTEM**

- 24 volt electrical system.
- 90 amp alternator.
- 24 volt, 5.0 kW starter motor.
- 2 x 80D26L (630 CCA) batteries connected in series.

#### **FUEL TANK**

- Frame mounted 200L aluminium fuel tank.
- · Lockable fuel cap.

# CABIN SPECIFICATIONS AND APPOINTMENTS

#### **CAB EXTERIOR**

- All steel construction with electro-hydraulic cab tilt. High tensile steel used for cab underframe.
- · Complies with ECE-R29 cab strength standard.
- Full floating cab with coil spring suspension and hydraulic shock absorbers.
- Heavy duty non slip entry steps.
- 90° opening internally reinforced front doors.
- · Water spray suppression guards and front mudflaps.
- · Laminated windscreen with shade band.
- Two speed windscreen wipers, with intermittent wipe mode.
- Halogen multi-reflector headlamps incorporating turn signals and front foglamps. Additional door mounted side indicator lamps.
- Combination brake, turn, reverse and marker lamps, registration plate illumination lamps. Extended wiring harness. Reverse alarm.
- Roof-mounted clearance lamps.
- Heated and powered exterior main mirrors with flat glass and additional powered convex "spot" mirrors.
- · Chrome grille.
- · Body coloured steel air dam bumper.
- FUPD underun bar complies with ECE-R93.

### **CAB INTERIOR**

- Isri 6860 air suspension driver's seat with pneumatic lumbar support, height, rake and automatic weight adjustment.
- Front passenger adjustable bucket seat and front centre seat with folding seat back.
- 3-point lap sash seatbelts in all outboard seating positions. Driver seatbelt
  with pretensioner integrated with driver seat. Centre seat lap belts.
- ADR 42 compliant sleeper with mattress.
- Driver airbag.
- Door and roof pillar entry assist grips.
- Full interior trim, padded roof lining and vinyl floor covering. Overhead front storage compartments.
- Tilt/Telescopic adjustable steering column, soft feel urethane steering wheel.
- Electric windows.
- Central locking with remote keyless entry.
- Twin cup holders. 24V cigarette lighter. Dashboard hook.
- Front door mounted storage pockets and driver's side ashtray.
- Centre console box with storage tray.
- Front passenger glovebox.
- Fully integrated auto control air conditioning and heater/demister with 4-speed fan and outlets for windscreen, side windows, face and floor.
- Fluorescent type interior lamp with On/Door/Off switch.
- 2 DIN, two speaker radio/CD/DVD Digital Audio Visual Entertainment (DAVE) unit with 6.2" LCD touch screen. DAB+ digital radio and fully integrated Bluetooth with voice recognition. 4GB internal storage for music files. USB/ SD card and auxilliary input connection provisions.
- DIN sized compartment for storage or for CB radio installation.

#### ISUZU SATELLITE NAVIGATION

Integrated with radio/CD multimedia unit. Displayed information includes:

- · Points of interest and Isuzu truck dealer locations
- · Road safety alerts
- · Speed limits and traffic signals
- Route selection based on entered information such as vehicle weight and dimensions

#### **DRIVER CONTROLS**

- Key-operated engine start/stop and steering lock. Engine idle speed control.
- IESC on/off.
- · Interaxle lock and cross lock engage switches.
- Pushbutton gear selection control.
- Left side combination stalk: Windscreen wipers, washers and exhaust brake.
- Right side combination stalk: Turn signals, headlamps and cruise control.

#### INSTRUMENTATION

- Electronically driven speedometer and tachometer. Digital odometer with integrated dual tripmeter. Engine coolant temperature, fuel level and air pressure gauges.
- Warning lamps: Check engine, oil pressure, ABS, SRS airbag, alternator charge, service brakes, park brake, seatbelt unfastened, low air pressure, low fuel level, cab lock.
- Indicator lamps: Warm up system, high beam, exhaust brake, turn signals, inter-axle lock, cruise control.
- Transmission oil level, oil life, filter life, and condition monitor display.
- Multi information display. Shows service interval, vehicle systems status, instantaneous and average fuel consumption, hourmeter, voltmeter, time/ day/date and includes 40-120km/h adjustable vehicle speed warning.

# **GENUINE ACCESSORIES**

Include the following (extra cost, request a brochure and further details from your Isuzu dealer):

#### **Digital Audio Visual Entertainment unit:**

- · Telematics system
- Supports up to four camera inputs, one camera and rear microphone input active when reversing. Reversing sensors.
- Tyre pressure monitoring system.
- Cables for full iPod / iPhone / iPad compatibility and connection to other external audio visual devices.

#### Other:

- · Airbag compatible bullbar.
- Air deflector.

# ISUZU CARE

Isuzu Care gives truck owners access to products and services including Roadside Assist, Service Agreements, Extended Care, Extended Isuzu Assist and the Isuzu Care Centre. Call 1800 035 640.

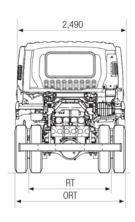


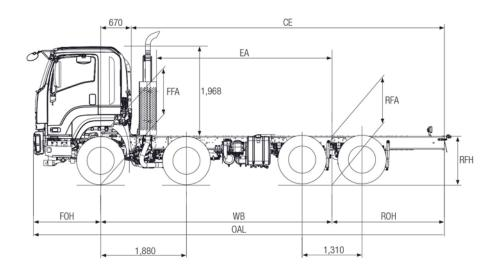
WEIGHTS (kg)								
Models	Ratings*		Loading Limi	t* (at ground)	Cab Chassis Mass #			
	GVM	GCM	Front	Rear	Front	Rear	Total	
FYJ 300-350 Agitator Cab Chassis	30,000	42,500	12,000	18,100	TBC	TBC	TBC	

<sup>\*</sup> Vehicle ratings and front/rear weight limits are subject to government regulatory requirements and weight distribution analysis. Consult your Isuzu dealer to select the correct vehicle for your specific application. # Cab chassis only as supplied and including 10 litres of fuel. Weight will decrease by 50kg with rear overhang reduced to a minimum. Consult your Isuzu dealer for further information.

DIMENSIONS (mm)								Turn Circle (m)						
Мо	dels	WB	OAL	F0H	ROH	EA	CE	RT	ORT	СН	FFA (unladen)	RFA (unladen)	RFH (unladen)	KERB TO KERB
	300-350 AUTO SWB Agitator Chassis	5,080	9,030	1,480	2,470	3,870	6,880	1,860	2,445	3,000	925	1,040	1,040	17.9







PERFORMANCE (calculated - typical paved road)							
		Geared Speed* (top gear at peak power engine RPM)	Low Speed Gradeability (lowest forward gear assuming no wheel slip)	Engine Speed (top gear at 100km/h)			
FYJ 300-350 Agitator Cab Chassis	At 30,000 kg GVM	109 km/h @ 2,000 RPM	48%	1,830 RPM			

\* Maximum speed achievable depends on vehicle frontal area as well as other factors. Consult your Isuzu dealer for more detailed information. Vehicle is speed limited to 100 km/h.

ISUZU WARRANTIES					
STANDARD <sup>1</sup>					
New Vehicle 3 years • 250,000km • 4,000 hours					
Isuzu Assist: 24 hour roadside assistance (3 years, unlimited km)*					
EXTENDED CARE <sup>2</sup>					
Extended Warranty: 5 years • 400,000km • 6,000 hours					
Isuzu Assist: 24 hour roadside assistance (5 years, unlimited km)					

UKUEK LUUES					
Model	Code				
FYJ 300-350 AUTO SWB Agitator Cab Chassis	FH-FYJJJ-K18 (IALH05)				

¹ Subject to the conditions outlined in the IAL New Vehicle Warranty, the Isuzu FY models carry a standard factory warranty which covers the owner: (i) for the entire vehicle, for the first 36 months or 250,000 km or 4,000 hrs (whichever comes first), (ii) against cab perforation corrosion, for 36 months and unlimited kilometres. ² Extended Warranty as illustrated may be purchased to cover the owner against the failure of original components, but may exclude some components and expendable items such as oil, filters, etc. "Valid for three years from the date of new vehicle purchases. All Isuzu warranties are subject to mandatory prescribed terms under Australian Consumer law including customer guarantees. For more details visit the Isuzu website which explains Isuzu warranties in more detail, or alternatively contact your local dealer. All warranties commence from date of delivery.

ISUZU AUSTRALIA LIMITED ABN 97 006 962 572 ("IAL"). The information in this spec sheet was correct at time of printing, but all measurements, specifications and equipment are subject to change without notice. Some equipment may have been changed and/or is available at extra cost. ALL may make changes at any time without notice, in prices, colours, materials, equipment and models. IAL makes all reasonable attempts to ensure the availability of all vehicles and equipment. The information in this spec sheet is general in nature. Your Isuzu dealer can confirm all measurements, specifications and vehicle / equipment availability upon request. To the extent permitted by the law, IAL is not liable to any person as result of reliance on the content of this spec sheet.



